

COMMON DATA SET 2016-2017

Prepared by Office of Institutional Research

CONTENT

Α.	GENERAL INFORMATION	3
В.	ENROLLMENT AND PERSISTENCE	5
C.	FIRST-TIME, FIRST-YEAR (FRESHMAN) ADMISSION	8
D.	TRANSFER ADMISSION	. 16
Ε.	ACADEMIC OFFERINGS AND POLICIES	. 18
F.	STUDENT LIFE	. 19
G.	ANNUAL EXPENSES	. 20
н.	FINANCIAL AID	. 22
١.	INSTRUCTIONAL FACULTY AND CLASS SIZE	. 28
J.	DISCIPLINARY AREAS OF DEGREES CONFERRED	. 31

COMMON DATA SET DEFINITIONS	32
INANCIAL AID DEFINITIONS	40

A. GENERAL INFORMATION

A0. Respondent Information

Institutional Research	
4700 Research Way	
Lakeland, FL 33805-8531	
USA	
863-583-9050	

Are your responses to the CDS posted for reference on your institution's Web site? Xes No

Additional Notes: Persistence, graduation rate, and degrees conferred are not applicable for Florida Polytechnic University as its inaugural class started in fall 2014 and its first graduation was on January 2017.

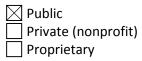
A1. Address Information

Name of University:	Florida Polytechnic University
Mailing Address:	4700 Research Way
City/State/Zip:	Lakeland, FL 33804-8531
Country:	USA
Main Phone Number:	863-583-9050
Home Page Address:	www.floridapolytechnic.org
Admissions Phone Number:	863-583-9050
Admissions Toll-free Number:	1-800-585-7659
Admissions Office Mailing Address:	4700 Research Way
	Lakeland, FL 33805-8531
	USA
Admissions E-mail Address:	admissions@flpoly.org

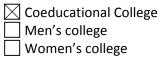
If there is a separate URL for your school's online application, please specify: <u>https://polypod.force.com/bethenext/CustomizedSelfRegPage</u>

If you have a mailing address other than the above to which applications should be sent, please provide: N/A

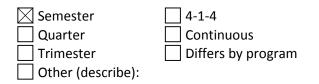
A2. Source of institutional control



A3. Classify your undergraduate institution:



A4. Academic year calendar



A5. Degrees offered by your institution



B. ENROLLMENT AND PERSISTENCE

B1. Institutional Enrollment—Men and Women

Provide numbers of students for each of the following categories as of the institution's official fall reporting date or as of October 15, 2016. Note: Report students formerly designated as "first professional" in the graduate cells.

	FULL-TIME		PART-TIME	
	Men	Women	Men	Women
Undergraduates				
Degree-seeking, first-time freshmen	449	50	0	0
Other first-year, degree-seeking	52	11	0	0
All other degree-seeking	634	98	21	7
Total degree-seeking	1,095	159	21	7
All other undergraduates enrolled in credit courses	0	0	2	0
Total undergraduates	1,095	159	23	7
Graduate				
Degree-seeking, first-time	7	2	1	1
All other degree-seeking	5	1	13	1
All other graduates enrolled in credit courses	0	0	0	0
Total graduate	12	3	14	2

Total all undergraduates	1,284
Total all graduates	31
GRAND TOTAL ALL STUDENTS	1,315

B2. Enrollment by Racial/Ethnic Category.

Provide numbers of undergraduate students for each of the following categories as of the institution's official fall reporting date or as of October 15, 2016. Include international students only in the category "Nonresident aliens." Complete the "Total Undergraduates" column only if you cannot provide data for the first two columns. Report as your institution reports to IPEDS: persons who are Hispanic should be reported only on the Hispanic line, not under any race, and persons who are non-Hispanic multi-racial should be reported only under "Two or more races."

Race/Ethnicity	Degree- seeking First-time First year	Degree-seeking Undergraduates (include first-time first-year)	Total Undergraduates (both degree- and non-degree-seeking)
Nonresident aliens	11	19	19
Hispanic/Latino	96	238	239
Black or African American, non-Hispanic	18	59	59
White, non-Hispanic	301	854	855
American Indian or Alaska Native, non-Hispanic	0	6	6
Asian, non-Hispanic	11	48	48
Native Hawaiian or other Pacific Islander, non-Hispanic	1	4	4
Two or more races, non-Hispanic	20	34	34
Race and/or ethnicity unknown	1	20	20
TOTAL	459	1,282	1,284

PERSISTENCE

B3. Number of degrees awarded by your institution from July 1, 2015, to June 30, 2016.

Degree Type	Number of Degrees Awarded
Certificate/diploma	0
Associate degrees	0
Bachelor's degrees	0
Post-bachelor's certificates	0
Master's degrees	0
Post-master's certificates	0
Doctoral degrees – research/scholarship	0
Doctoral degrees – professional practice	0
Doctoral degrees – other	0
TOTAL	0

GRADUATION RATES

The items in this section correspond to data elements collected by the IPEDS Web-based Data Collection System's Graduation Rate Survey (GRS). For complete instructions and definitions of data elements, see the IPEDS GRS instructions and glossary on the 2016 Web-based survey.

For Bachelor's or Equivalent Programs

Please provide data for the Fall 2010 cohort if available. If Fall 2010 cohort data are not available, provide data for the Fall 2009 cohort.

Fall 2009 Cohort

Report for the cohort of full-time first-time bachelor's (or equivalent) degree-seeking undergraduate students who entered in Fall **2009**. Include in the cohort those who entered your institution during the summer term preceding Fall **2009**.

B4. Initial **2009** cohort of first-time, full-time bachelor's (or equivalent) degree-seeking undergraduate students; total all students: N/A

B5. Of the initial **2009** cohort, how many did not persist and did not graduate for the following reasons: death, permanent disability, or service in the armed forces, foreign aid service of the federal government, or official church missions; total allowable exclusions: N/A

B6. Final **2009** cohort, after adjusting for allowable exclusions: N/A

(Subtract question B5 from question B4)

B7. Of the initial **2009** cohort, how many completed the program in four years or less (by August 31, 2013): N/A

B8. Of the initial **2009** cohort, how many completed the program in more than four years but in five years or less (after August 31, 2013 and by August 31, 2014): N/A

B9. Of the initial **2009** cohort, how many completed the program in more than five years but in six years or less (after August 31, 2014 and by August 31, 2015): N/A

B10. Total graduating within six years (sum of questions B7, B8, and B9): N/A

B11. Six-year graduation rate for **2009** cohort (question B10 divided by question B6): N/A

Fall 2010 Cohort

Report for the cohort of full-time first-time bachelor's (or equivalent) degree-seeking undergraduate students who entered in Fall **2010**. Include in the cohort those who entered your institution during the summer term preceding Fall **2010**.

B4. Initial **2010** cohort of first-time, full-time bachelor's (or equivalent) degree-seeking undergraduate students; total all students: N/A

B5. Of the initial **2010** cohort, how many did not persist and did not graduate for the following reasons: death, permanent disability, or service in the armed forces, foreign aid service of the federal government, or official church missions; total allowable exclusions: N/A

B6. Final **2010** cohort, after adjusting for allowable exclusions: N/A

(Subtract question B5 from question B4)

B7. Of the initial **2010** cohort, how many completed the program in four years or less (by August 31, 2014): N/A

B8. Of the initial **2010** cohort, how many completed the program in more than four years but in five years or less (after August 31, 2014 and by August 31, 2015): N/A

B9. Of the initial **2010** cohort, how many completed the program in more than five years but in six years or less (after August 31, 2015 and by August 31, 2016): N/A

B10. Total graduating within six years (sum of questions B7, B8, and B9): N/A

B11. Six-year graduation rate for **2010** cohort (question B10 divided by question B6): N/A

RETENTION RATES

Report for the cohort of all full-time, first-time bachelor's (or equivalent) degree-seeking undergraduate students who entered in Fall 2015 (or the preceding summer term). The initial cohort may be adjusted for students who departed for the following reasons: death, permanent disability, or service in the armed forces, foreign aid service of the federal government or official church missions. No other adjustments to the initial cohort should be made.

B22. For the cohort of all full-time bachelor's (or equivalent) degree-seeking undergraduate students who entered your institution as freshmen in Fall 2015 (or the preceding summer term), what percentage was enrolled at your institution as of the date your institution calculates its official enrollment in Fall 2016? **<u>83%</u>**

C. FIRST-TIME, FIRST-YEAR (FRESHMAN) ADMISSION

APPLICATIONS

C1. First-time, first-year (freshman) students:

Provide the number of degree-seeking, first-time, first-year students who applied, were admitted, and enrolled (full- or part-time) in Fall 2016. Include early decision, early action, and students who began studies during summer in this cohort. Applicants should include only those students who fulfilled the requirements for consideration for admission (i.e., who completed actionable applications) and who have been notified of one of the following actions: admission, non-admission, placement on waiting list, or application withdrawn (by applicant or institution). Admitted applicants should include wait-listed students who were subsequently offered admission.

Total first-time, first-year (freshman) men who applied	
Total first-time, first-year (freshman) women who applied	
Total Applicants	
Total first-time, first-year (freshman) men who were admitted	942
Total first-time, first-year (freshman) women who were admitted	
Total Admits	1,127
Total full-time, first-time, first-year (freshman) men who enrolled	
Total part-time, first-time, first-year (freshman) men who enrolled	
Total Enrolled	410

C2. Freshman wait-listed students (students who met admission requirements but whose final admission was contingent on space availability)

If yes, please answer the questions below for Fall 2016 admissions:

Number of qualified applicants offered a place on waiting list:	
Number accepting a place on the waiting list:	
Number of wait-listed students admitted:	

Is your waiting list ranked? 🗌 Yes 🛛 No
If yes, do you release that information to students? 🗌 Yes 🗌 No
Do you release that information to school counselors? 🔲 Yes 🛛 🛛 No

ADMISSIONS REQUIREMENT

C3. High school completion requirement

Check the appropriate box to identify your high school completion requirement for degree-seeking entering students:

- High school diploma is required and GED is accepted
 - High school diploma is required and GED is not accepted
- High school diploma or equivalent is not required

C4. Does your institution require or recommend a general college-preparatory program for degree-seeking students?

Require

🔀 Recommend

] Neither require nor recommend

C5. Distribution of high school units required and/or recommended.

Specify the distribution of academic high school course units required and/or recommended of all or most degree-seeking students using Carnegie units (one unit equals one year of study or its equivalent). If you use a different system for calculating units, please convert.

	Units Required	Units Recommended
Total academic units	24	
English	4	
Mathematics	4	
Science	3	
Of these, units that must be lab	2	
Foreign language	2	
Social studies	3	
History		
Academic electives	6	
Computer Science		2
Visual/Performing Arts	1	
Other (specify)	1	

ADMISSIONS REQUIREMENT

C6. Do you have an open admission policy, under which virtually all secondary school graduates or students with GED equivalency diplomas are admitted without regard to academic record, test scores, or other qualifications? If so, check which applies: Yes Xo

Open admission policy as described above for all students: No Open Admissions

Open admission policy as described above for most students, but

Selective admission for out-of-state students

Selective admission to some programs

Other (explain):

C7. Relative importance of each of the following academic and nonacademic factors in your first-time, first-year, degree-seeking (freshman) admission decisions.

	Very Important	Important	Considered	Not Considered
Academic				
Rigor of secondary school record	\square			
Class rank		\boxtimes		
Academic GPA	\boxtimes			
Standardized test scores	\boxtimes			
Application Essay				\square
Recommendation				\boxtimes
Nonacademic				
Interview				\square
Extracurricular activities		\boxtimes		
Talent/ability				\square
Character/personal qualities			\square	
First generation				\boxtimes
Alumni/ae relation				\square
Geographical residence				\boxtimes
State residency				\square
Religious affiliation/commitment				\boxtimes
Racial/ethnic status				
Volunteer work			\square	
Work experience				
Level of applicant's interest				

C8. Entrance Exams

A. Does your institution make use of SAT, ACT, or SAT Subject Test scores in **admission** decisions for first-time, first-year, degree-seeking applicants? 🛛 Yes 🗌 No

If yes, place check marks in the appropriate boxes below to reflect your institution's policies for use in admission for **Fall 2018.**

	ADMISSION				
	Required	Recommend	Require for Some	Consider If Submitted	Not Used
SAT or ACT	\square				
ACT only		\square			
SAT only		\square			
SAT and SAT Subject Tests or ACT					\boxtimes
SAT Subject Tests					\boxtimes

B. If your institution will make use of the ACT in admission decisions for first-time, first-year, degree-seeking applicants for Fall 2018 please indicate which ONE of the following applies (regardless of whether the writing score will be used in the admissions process):

ACT with writing required
 ACT with writing recommended.
 ACT with or without writing accepted

If your institution will make use of the SAT in admission decisions for first-time, first-year, degree-seeking applicants for Fall 2018 please indicate which ONE of the following applies (regardless of whether the Essay score will be used in the admissions process):

] SAT with Essay component required

SAT with ESSAY component recommended

SAT with or without ESSAY component accepted

C. Please indicate how your institution will use the SAT or ACT essay component; check all that apply.

	SAT Essay	ACT Essay
For admission		
For placement		
For advising		
In place of an application essay		
As a validity check on the application essay		
No college policy as of now		
Not using essay component	\square	\square

D. In addition, does your institution use applicants' test scores for academic advising? 🗌 Yes 🛛 No

- E. Latest date by which SAT or ACT scores must be received for fall-term admission: <u>May 1st</u> Latest date by which SAT Subject Test scores must be received for fall-term admission: <u>N/A</u>
- F. If necessary, use this space to clarify your test policies (e.g., if tests are recommended for some students, or if tests are not required of some students): <u>SAT and ACT are required for all First-Time in College (Freshman)</u> <u>students.</u>
- G. Please indicate which tests your institution uses for placement (e.g., state tests):
 - SAT
 ACT
 SAT Subject Tests
 AP
 CLEP
 Institutional Exam

State Exam (specify):

FRESHMAN PROFILE

Provide percentages for **ALL enrolled**, **degree-seeking**, **full-time and part-time**, **first-time**, **first-year** (**freshman**) **students** enrolled in Fall 2016, including students who began studies during summer, international students/nonresident aliens, and students admitted under special arrangements.

C9. Percent and number of first-time, first-year (freshman) students enrolled in Fall 2016 who submitted national standardized (SAT/ACT) test scores.

Include information for ALL enrolled, degree-seeking, first-time, first-year (freshman) students who submitted test scores. Do not include partial test scores (e.g., mathematics scores but not critical reading for a category of students) or combine other standardized test results (such as TOEFL) in this item. Do not convert SAT scores to ACT scores and vice versa. Do convert New SAT scores (2016) to Old SAT scores using the College Board's concordance tools and tables (sat.org/concordance).

The 25th percentile is the score that 25 percent scored at or below; the 75th percentile score is the one that 25 percent scored at or above.

Percent submitting SAT scores	<u>72%</u>	Number submitting SAT scores	<u>330</u>
Percent submitting ACT scores	<u>65%</u>	Number submitting ACT scores	<u>299</u>

	25th Percentile	75th Percentile
SAT Critical Reading	520	620
SAT Math	520	640
SAT Writing		
SAT Essay		
ACT Composite	23	28
ACT Math	23	28
ACT English	22	28
ACT Writing		

Percent of first-time, first-year (freshman) students with scores in each range:

	SAT Critical Reading	SAT Math	SAT Writing
700-800	5%	8%	0%
600-699	33%	34%	14%
500-599	44%	44%	50%
400-499	17%	14%	32%
300-399	0%	0%	3%
200-299	0%	0%	0%
	100%	100%	100%

	ACT Composite	ACT English	ACT Math
30-36	15%	19%	11%
24-29	55%	41%	59%
18-23	29%	35%	30%
12-17	1%	5%	0%
6-11	0%	0%	0%
Below 6	0%	0%	0%
	100%	100%	100%

C10. Percent of all degree-seeking, first-time, first-year (freshman) students who had high school class rank within each of the following ranges (report information for those students from whom you collected high school rank information).

Percent in top tenth of high school graduating class:	14%	
Percent in top quarter of high school graduating class:	44%	
Percent in top half of high school graduating class:	78%	$\frac{1}{2}$ Top half + bottom half = 100%
Percent in bottom half of high school graduating class:	22%	} Top half + bottom half = 100%
Percent in bottom quarter of high school graduating class:	8%	

Percent of total first-time, first-year (freshman) students who submitted high school class rank: 77.2%

C11. Percentage of all enrolled, degree-seeking, first-time, first-year (freshman) students who had high school grade-point averages within each of the following ranges (using 4.0 scale). Report information only for those students from whom you collected high school GPA.

Percent who had GPA of 3.75 and higher	52%
Percent who had GPA between 3.50 and 3.74	16%
Percent who had GPA between 3.25 and 3.49	15%
Percent who had GPA between 3.00 and 3.24	11%
Percent who had GPA between 2.50 and 2.99	6%
Percent who had GPA between 2.0 and 2.49	0%
Percent who had GPA between 1.0 and 1.99	0%
Percent who had GPA below 1.0	0%
	100%

C12. Average high school GPA of all degree-seeking, first-time, first-year (freshman) students who submitted GPA: <u>3.78</u>

Percent of total first-time, first-year (freshman) students who submitted high school GPA: 100%

ADMISSIONS POLICIES

C13. Application fee

Does your institution have an application fee? Xes No Amount of application fee: <u>\$30</u> Can it be waived for applicants with financial need? Xes No
If you have an application fee and an on-line application option, please indicate policy for students who apply on- line: Same fee Free Reduced
Can on-line application fee be waived for applicants with financial need? 🔀 Yes 🗌 No
C14. Application closing date
Does your institution have an application closing date? 🔀 Yes 🗌 No
Application closing date (fall): <u>May 1st</u>
Priority date: November 1st

C15. Are first-time, first-year students accepted for terms other than the fall? Xes No

C16. Notification to applicants of admission decision sent

\square	On a	rolling	basis	beginning	(date):	September 1st
	0		00010	~~~~~~~~~~~~~~~~~~~~~~~~~~~~~~~~~~~~~~~	("""	

	data	•
	(date)	•

Other:

C17. Reply policy for admitted applicants

Must reply by (date):
No set date:
Must reply by May 1 or within 2 weeks if notified thereafter
Other:
Deadline for housing deposit (MMDD): August 16 or move-in
Amount of housing deposit: <u>\$250</u>
Refundable if student does not enroll?
X Yes, in full – Unless lease is signed
Yes, in part
Νο

C18. Deferred admission:

Does your institution allow students to postpone enrollment after admission?

If yes, maximum period of postponement:

C19. Early admission of high school students:

Does your institution allow high school students to enroll as full-time, first-time, first-year (freshman) students one year or more before high school graduation? \Box Yes \boxtimes No

C20. Common Application: Question removed from CDS.

EARLY DECISION AND EARLY ACTION PLANS

C21. Early Decision: Does your institution offer an early decision plan (an admission plan that permits students to apply and be notified of an admission decision well in advance of the regular notification date and that asks students to commit to attending if accepted) for first-time, first-year (freshman) applicants for fall enrollment? Yes \square No

If "yes," please complete the following

First or only early decision plan closing date:

First or only early decision plan notification date:

Other early decision plan closing date:

Other early decision plan notification date:

For the Fall 2016 entering class:

Number of early decision applications received by your institution: Number of applicants admitted under early decision plan:

Please provide significant details about your early decision plan:

C22. Early Action: Do you have a nonbinding early action plan whereby students are notified of an admission decision well in advance of the regular notification date but do not have to commit to attending your college?

🗌 Yes 🛛 🖾 No

If "yes," please complete the following:

Early action closing date:

Early action notification date:

Is your early action plan a "restrictive" plan under which you limit students from applying to other early plans?

🗌 Yes 🔀 No

D. TRANSFER ADMISSION

FALL APPLICANTS

D1. Does your institution enroll transfer students? Xes No (If no, please skip to Section E)

If yes, may transfer students earn advanced standing credit by transferring credits earned from course work completed at other colleges/universities? Xes \Box No

D2. Provide the number of students who applied, were admitted, and enrolled as degree-seeking transfer students in Fall 2016.

	Applicants	Admitted Applicants	Enrolled Applicants
Men	66	57	52
Women	22	18	11
Total	88	75	63

APPLICATION FOR ADMISSION

D3. Indicate terms for which transfers may enroll:

🔀 Fall	Winter	🔀 Spring
--------	--------	----------

D4. Must a transfer applicant have a minimum number of credits completed or else must apply as an entering freshman?

Summer

Yes 🗌 No

If yes, what is the minimum number of credits and the unit of measure? <u>Transfer students must have an</u> <u>Associate's Degree.</u>

D5. Indicate all items required of transfer students to apply for admission:

	Required of All	Recommended of All	Recommended of Some	Required of Some	Not required
High school transcript				\boxtimes	
College transcript(s)	\boxtimes				
Essay or personal statement					\boxtimes
Interview					\boxtimes
Standardized test scores				\boxtimes	
Statement of good standing from prior institution(s)	\boxtimes				

D6. If a minimum high school grade point average is required of transfer applicants, specify (on a 4.0 scale): N/A

D7. If a minimum college grade point average is required of transfer applicants, specify (on a 4.0 scale): 2.00

D8. List any other application requirements specific to transfer applicants: <u>If an Associate's Degree has not been</u> <u>earned, students must meet first-time in college (freshman) requirements. Students would need to submit High</u> <u>School transcripts, and SAT or ACT scores with their completed college transcript.</u>

D9. List application priority, closing, notification, and candidate reply dates for transfer students. If applications are reviewed on a continuous or rolling basis, place a check mark in the "Rolling admission" column.

	Priority Date	Closing Date	Notification Date	Reply Date	Rolling Admission
Fall	Nov. 1 st	May 1 st	Rolling	May 1 st or within two weeks of decision if after May 1 st .	\boxtimes
Winter			N/A		
Spring	N/A	December 19 th	Rolling	December 19 th	\boxtimes
Summer			N/A		

D10. Does an open admission policy, if reported, apply to transfer students? 🗌 Yes 🛛 No

D11. Describe additional requirements for transfer admission, if applicable: N/A

TRANSFER CREDIT POLICIES

- D12. Report the lowest grade earned for any course that may be transferred for credit: C
- **D13.** Maximum number of credits or courses that may be transferred from a two-year institution: Number: <u>72</u> Unit type: <u>Credits</u>
- **D14.** Maximum number of credits or courses that may be transferred from a four-year institution: Number: <u>90</u> Unit type: <u>Credits</u>
- **D15.** Minimum number of credits that transfers must complete at your institution to earn an associate degree: <u>N/A</u>
- **D16.** Minimum number of credits that transfers must complete at your institution to earn a bachelor's degree: <u>**30 of the final 60 credits**</u>
- **D17.** Describe other transfer credit policies: <u>College transcript(s) require to award transfer credits</u>. <u>Students can</u> <u>only transfer up to 45 credits combined from any accelerated mechanisms (AB, IB, AICE, and CLEP)</u>.</u>

E. ACADEMIC OFFERINGS AND POLICIES

E1. Special study options: Identify those programs available at your institution. Refer to the glossary for definitions.

🔀 Accelerated program	Honors program
Cooperative education program	🔀 Independent study
Cross-registration	🖂 Internships
Distance learning	Liberal arts/career combination
Double major	Student-designed major
🔀 Dual enrollment	Study abroad
English as a Second Language (ESL)	Teacher certification program
Exchange student program (domestic)	Weekend college
External degree program	
Other (specify):	

E2. Has been removed from the CDS.

E3. Areas in which all or most students are required to complete some course work prior to graduation:



F. STUDENT LIFE

F1. Percentages of first-time, first-year (freshman) degree-seeking students and degree-seeking undergraduates enrolled in Fall 2016 who fit the following categories:

	First-Time, First Year (Freshman)	All Degree- Seeking Undergraduates
Percent who are from out of state (exclude international/nonresident aliens from the numerator and denominator)	4%	3%
Percent of men who join fraternities	N/A	N/A
Percent of women who join fraternities	N/A	N/A
Percent who live in campus-owned, -operated, or -affiliated housing	80%	48%
Percent who live off campus or commute	20%	52%
Percent of students age 25 and older	0%	7%
Average age of full-time students	18	20
Average age of all students (full- and part-time)	18	20

F2. Activities offered: Identify those programs available at your institution.

Campus Ministries	Literary magazine	Radio station
Choral groups	Marching band	Student government
Concert band	Model UN	Student newspaper
Dance	Music ensembles	Student-run film
Drama/theater	Musical theater	Symphony orchestra
International Student Organization	🗌 Opera	Television station
Jazz band	Pep band	Yearbook

F3. ROTC (program offered in cooperation with Reserve Officers' Training Corps)

Army ROTC is offered: Not offered

On campus

At cooperative institution (name):

Naval ROTC is offered: Not offered

On campus

At cooperative institution (name):

Air Force ROTC is offered: Not offered

On campus

At cooperative institution (name):

F4. Housing: Check all types of college-owned, -operated, or -affiliated housing available for undergraduates at your institution.

🔀 Coed dorms	Special housing for disabled students
Men's dorms	Special housing for international students
🗌 Women's dorms	Fraternity/sorority housing
Apartments for married students	Cooperative housing
Apartments for single students	Theme housing
Other housing options (specify):	Wellness housing

G. ANNUAL EXPENSES

G0. Please provide the URL of your institution's net price calculator:

https://www.aidcalc.com/floridapolytechnic/

Provide 2017-2018 academic year costs of attendance for the following categories that are applicable to your institution.

Check here if your institution's **2017-2018** academic year costs of attendance are not available at this time and provide an approximate date (i.e., month/day) when your institution's final **2017-2018** academic year costs of attendance will be available:

G1. Undergraduate full-time tuition, required fees, room and board

List the typical tuition, required fees, and room and board for a full-time undergraduate student for the FULL 2017-2018 academic year (30 semester hours or 45 quarter hours for institutions that derive annual tuition by multiplying credit hour cost by number of credits). A full academic year refers to the period of time generally extending from September to June; usually equated to two semesters, two trimesters, three quarters, or the period covered by a four-one-four plan. Room and board is defined as double occupancy and 19 meals per week or the maximum meal plan. **Required fees** include only charges that all full-time students must pay that are **not** included in tuition (e.g., registration, health, or activity fees.) Do **not** include optional fees (e.g., parking, laboratory use).

2017-2018 Academic Year	First-Year	Undergraduates
PRIVATE INSTITUTION		
Tuition:		
PUBLIC INSTITUTION		
Tuition:	\$ 3,152	\$ 3,152
In-district:		
In-state (out-of-district):	\$ 3,152	\$ 3,152
Out-of-state:	\$ 3,152	\$ 3,152
NONRESIDENT ALIEN: Tuition:	\$ 3,152	\$ 3,152
REQUIRED FEES:	\$ 1,784	\$ 1,784
ROOM AND BOARD: (on-campus)	\$ 10,903	\$ 10,903
ROOM ONLY: (on-campus)		
BOARD ONLY: (on-campus meal plan)		

Comprehensive tuition and room and board fee (if your college cannot provide separate tuition and room and board fees):

Other: Out of state fee and non-resident financial aid fee charged for out-of-state and non-resident alien students.

G2. Number of credits per term a student can take for the stated full-time tuition:

Minimum: <u>12</u> Maximum: <u>18</u>

G3. Do tuition and fees vary by year of study (e.g., sophomore, junior, senior)? Senior Yes No

G4. Do tuition and fees vary by undergraduate instructional program?

If yes, what percentage of full-time undergraduates pay more than the tuition and fees reported in G1? ____

G5. Provide the estimated expenses for a typical full-time undergraduate student:

	Residents	Commuters (living at home)	Commuters (not living at home)
Books and supplies:	\$ 1,200	\$ 1,200	\$ 1,200
Room only:	N/A	N/A	N/A
Board only:	N/A	N/A	N/A
Room and board total (if your college cannot provide separate room and board figures for commuters not living at home):	\$ 10,903	\$ 3,348	\$ 10,903
Transportation:	\$ 2,000	\$ 2,000	\$ 2,000
Other expenses:	\$ 2,000	\$ 2,000	\$ 2,000

G6. Undergraduate per-credit-hour charges (tuition only):

\$ 105.07
\$ 105.07
\$ 105.07
\$ 105.07

H. FINANCIAL AID AID AWARDED TO ENROLLED UNDERGRADUATES

H1. Enter total dollar amounts awarded to enrolled full-time and less than full-time degree-seeking undergraduates (using the same cohort reported in CDS Question B1, "total degree-seeking" undergraduates) in the following categories. (Note: If the data being reported are final figures for the 2015-2016 academic year (see the next item below), use the 2015-2016 academic year's CDS Question B1 cohort.) Include aid awarded to international students (i.e., those not qualifying for federal aid). Aid that is non-need-based but that was used to meet need should <u>be reported in the need-based aid column</u>. (For a suggested order of precedence in assigning categories of aid to cover need, see the entry for "non-need-based scholarship or grant aid" on the last page of the definitions section.)

Indicate the academic year for which data are reported for **items H1**, **H2**, **H2A**, and **H6** below:

2016-2017 estimated or 2015-2016 final

Which needs-analysis methodology does your institution use in awarding institutional aid?

Federal methodology (FM) Institutional methodology (IM) Both FM and IM

	Need-based (Include non-need-based aid use to meet need.)	Non-need-based (Exclude non-need-based aid use to meet need.)
	\$	\$
Scholarships/Grants		
Federal	\$ 558,464	\$0
State (i.e., all states, not only the state in which your institution is located)	\$ 26,517	\$ 1,112,728
Institutional: Endowed scholarships, annual gifts and tuition funded grants, awarded by the college, excluding athletic aid and tuition waivers (which are reported below).	\$ 373,862	\$4,450,199
Scholarships/grants from external sources (e.g., Kiwanis, National Merit) not awarded by the college	\$ 0	\$ 149,251
Total Scholarships/Grants		
		Self-Help
Student loans from all sources (excluding parent loans)	\$ 0	\$ 0
Federal Work-Study	\$ 0	
State and other (e.g., institutional) work- study/employment (Note: Excludes Federal Work-Study captured above.)		
Total Self-Help		
Parent Loans	\$0	\$ 0
Tuition Waivers Note: Reporting is optional. Report tuition waivers in this row if you choose to report them. Do not report tuition waivers elsewhere. Athletic Awards		

H2. Number of Enrolled Students Awarded Aid: List the number of degree-seeking full-time and less-thanfull-time undergraduates who applied for and were awarded financial aid from any source. **Aid that is non-needbased but that was used to meet need should be counted as need-based aid.** <u>Numbers should reflect the cohort</u> <u>awarded the dollars reported in H1.</u>

Note: In the chart below, students may be counted in more than one row, and full-time freshmen should also be counted as full-time undergraduates.

		First-time Full-time Freshmen	Full-time Undergrad (Incl. Fresh)	Less Than Full-time Undergrad
a)	Number of degree-seeking undergraduate students (CDS Item B1 if reporting on Fall 2016 cohort)	524	1,284	
b)	Number of students in line a who applied for need-based financial aid	51	305	
c)	Number of students in line b who were determined to have financial need	49	283	
d)	Number of students in line c who were awarded any financial aid	49	280	
e)	Number of students in line d who were awarded any need-based scholarship or grant aid	29	206	
f)	Number of students in line d who were awarded any need-based self-help aid	0	0	
g)	Number of students in line d who were awarded any non-need-based scholarship or grant aid	50	269	
h)	Number of students in line d whose need was fully met (<u>exclude PLUS loans, unsubsidized loans, and private</u> alternative loans)	0	0	
i)	On average, the percentage of need that was met of students who were awarded any need-based aid. Exclude any aid that was awarded in excess of need as well as any resources that were awarded to replace EFC (<u>PLUS loans</u> , unsubsidized loans, and private alternative loans)	53%	57%	
j)	The average financial aid package of those in line d . Exclude any resources that were awarded to replace EFC (PLUS loans, unsubsidized loans, and private alternative loans)	\$3,775	\$3,854	
k)	Average need-based scholarship or grant award of those in line e	\$ 1,533	\$ 1,520	
I)	Average need-based self-help award (<u>excluding PLUS</u> loans, unsubsidized loans, and private alternative loans) of those in line f	\$ O	\$ 0	
m)	Average need-based loan (<u>excluding PLUS loans,</u> <u>unsubsidized loans, and private alternative loans</u>) of those in line f who were awarded a need-based loan	\$ O	\$ O	

H2A. Number of Enrolled Students Awarded Non-need-based Scholarships and Grants:

List the number of degree-seeking full-time and less-than-full-time undergraduates who had no financial need and who were awarded institutional non-need-based scholarship or grant aid. Numbers should reflect the cohort awarded the dollars reported in H1.

Note: In the chart below, students may be counted in more than one row, and full-time freshmen should also be counted as full-time undergraduates.

		First-time Full-time Freshman	Full-time Undergrad (Incl. Fresh)	Less Than Full-time Undergrad
n)	Number of students in line a who had no financial need and who were awarded institutional non-need-based scholarship or grant aid (exclude those who were awarded athletic awards and tuition benefits)	1	20	
o)	Average dollar amount of institutional non-			
	need-based scholarship and grant aid awarded to students in line n	\$ 112	\$ 1,934	
p)	Number of students in line a who were awarded an institutional non-need-based athletic scholarship or grant	256	1,264	
q)	Average dollar amount of institutional non-			
	need-based athletic scholarships and grants awarded to students in line p	\$0	\$ O	

Note: These are the graduates and loan types to include and exclude in order to fill out CDS H4 and H5.

Include:

- 2016 undergraduate class: all students who started at your institution as first-time students and received a bachelor's degree between July 1, 2015 and June 30, 2016.
- only loans made to students who borrowed while enrolled at your institution.
- co-signed loans.

Exclude:

- students who transferred in.
- money borrowed at other institutions.
- parent loans
- students who did not graduate or who graduated with another degree or certificate (but no bachelor's degree.

H4. Provide the number of students in the 2016 undergraduate class who started at your institution as first-time students and received a bachelor's degree between July 1, 2015 and June 30, 2016. Exclude students who transferred into your institution. $\underline{0}$

H5. Number and percent of students in class (defined in H4 above) borrowing from federal, non-federal, and any loan sources, and the average (or mean) amount borrowed. NOTE: The "Average per-undergraduate-borrower cumulative principal borrowed," is designed to provide better information about student borrowing from federal and nonfederal (institutional, state, commercial) sources. The numbers, percentages, and averages for each row should be based only on the loan source specified for the particular row. For example, the federal loans average (row b) should only be the cumulative average of federal loans and the private loans average (row e) should only be the cumulative average of federal loans. THIS SECTION IS NOT APPLICABLE FOR FLORIDA POLY

Source/Type of Loan	Number in the class (defined in H4 above) who borrowed from the types of loans specified in the first column	Percent of the class (defined above) who borrowed from the types of loans specified in the first column (nearest 1%)	Average per- undergraduate- borrower cumulative principal borrowed from the types of loans specified in the first column (nearest \$1)
a) Any loan program: Federal Perkins, Federal			
Stafford Subsidized and Unsubsidized,			
institutional, state, private loans that your			
institution is aware of, etc. Include both			
Federal Direct Student Loans and Federal			
Family Education Loans.			
b) Federal loan programs: Federal Perkins,			
Federal Stafford Subsidized and Unsubsidized.			
Include both Federal Direct Student Loans and			
Federal Family Education Loans.			
c) Institutional loan programs.			
d) State loan programs.			
e) Private student loans made by a bank or			
lender.			

AID TO UNDERGRADUATE DEGREE-SEEKING NONRESIDENT ALIENS

(Note: Report numbers and dollar amounts for the same academic year checked in item H1.)

H6. Indicate your institution's policy regarding institutional scholarship and grant aid for undergraduate degree-seeking nonresident aliens:

Institutional need-based scholarship or grant aid is available

Institutional non-need-based scholarship or grant aid is available

Institutional scholarship and grant aid is not available

If institutional financial aid is available for undergraduate degree-seeking nonresident aliens, provide the number of undergraduate degree-seeking nonresident aliens who were awarded need-based or non-need-based aid:

Average dollar amount of institutional financial aid awarded to undergraduate degree-seeking nonresident aliens: **<u>\$ 4,680</u>**

Total dollar amount of institutional financial aid awarded to undergraduate degree-seeking nonresident aliens: **§ 88,920**

H7. Check off all financial aid forms nonresident alien first-year financial aid applicants must submit:

Institution's own financial aid form

CSS/Financial Aid PROFILE

International Student's Financial Aid Application

International Student's Certification of Finances

Other:

PROCESS FOR FIRST-YEAR / FRESHMAN STUDENTS

H8. Check off all financial aid forms domestic first-year (freshman) financial aid applicants must submit:

FAFSA

Institution's own financial aid form

CSS/Financial Aid PROFILE

State aid form

Noncustodial PROFILE

Business/Farm Supplement

Other:

H9. Indicate filing dates for first-year (freshman) students:

Priority date for filing required financial aid forms: January 1st

Deadline for filing required financial aid forms: June 30

No deadline for filing required forms (applications processed on a rolling basis): _____

H10. Indicate notification dates for first-year (freshman) students (answer a or b):

a.) Students notified on or about (date): February

b.) Students notified on a rolling basis: Yes No If yes, starting date: _____

H11. Indicate reply dates:

Students must reply by (date): May 15

TYPES OF AID AVAILABLE

Please check off all types of aid available to undergraduates at your institution:

H12. Loans

FEDERAL DIRECTED STUDENT LOAN PROGRAM (DIRECT LOAN)

Direct Subsidized Stafford Loans

Direct Unsubsidized Stafford Loans

Direct PLUS Loans

Federal Perkins Loans

Federal Nursing Loans

State Loans

College/University loans from institutional funds

Other (specify):

H13. Scholarships and Grants

NEED-BASED:

Federal Pell

SEOG

State scholarships/grants

Private scholarships

College/University scholarship or grant aid from institutional funds

United Negro College Fund

Federal Nursing Scholarship

Other (specify):

H14. Check off criteria used in awarding institutional aid. Check all that apply.

Non-need	Need-based	Institutional Aid
\square	\square	Academics
		Alumni affiliation
		Art
		Athletics
		Job skills
		Leadership
		Minority status
		Music/drama
		Religious affiliation
		State/district residency
		ROTC

H15. If your institution has recently implemented any major financial aid policy, program, or initiative to make your institution more affordable to incoming students such as replacing loans with grants, or waiving costs to families below a certain income level please provide details below: N/A

I. INSTRUCTIONAL FACULTY AND CLASS SIZE

11. Please report the number of instructional faculty members in each category for Fall 2016. Include faculty who are on your institution's payroll on the census date your institution uses for IPEDS/AAUP.

The following definition of full-time instructional faculty is used by the American Association of University Professors (AAUP) in its annual Faculty Compensation Survey (the part time definitions are not used by AAUP). Instructional Faculty is defined as those members of the instructional-research staff whose major regular assignment is instruction, including those with released time for research. Use the chart below to determine inclusions and exclusions:

	Full-time	Part-time
(a) instructional faculty in preclinical and clinical medicine, faculty who are not paid (e.g., those who donate their services or are in the military), or research-only faculty, post-doctoral fellows, or pre-doctoral fellows	Exclude	Include only if they teach one or more non-clinical credit courses
(b) administrative officers with titles such as dean of students, librarian, registrar, coach, and the like, even though they may devote part of their time to classroom instruction and may have faculty status	Exclude	Include if they teach one or more non-clinical credit courses
(C) other administrators/staff who teach one or more non- clinical credit courses even though they do not have faculty status	Exclude	Include
(d) undergraduate or graduate students who assist in the instruction of courses, but have titles such as teaching assistant, teaching fellow, and the like	Exclude	Exclude
(e) faculty on sabbatical or leave with pay	Include	Exclude
(f) faculty on leave without pay	Exclude	Exclude
(g) replacement faculty for faculty on sabbatical leave or leave with pay	Exclude	Include

Full-time instructional faculty: faculty employed on a full-time basis for instruction (including those with released time for research)

Part-time instructional faculty: Adjuncts and other instructors being paid solely for part-time classroom instruction. Also includes full-time faculty teaching less than two semesters, three quarters, two trimesters, or two four-month sessions. Employees who are not considered full-time instruction faculty but who teach one or more non-clinical credit courses may be counted as part-time faculty.

Minority faculty: includes faculty who designate themselves as Black, non-Hispanic; American Indian or Alaska Native; Asian, Native Hawaiian or other Pacific Islander, or Hispanic.

Doctorate: includes such degrees as Doctor of Philosophy, Doctor of Education, Doctor of Juridical Science, and Doctor of Public Health in any field such as arts, sciences, education, engineering, business, and public administration. Also includes terminal degrees formerly designated as "first professional," including dentistry (DDS or DMD), medicine (MD), optometry (OD), osteopathic medicine (DO), pharmacy (DPharm or BPharm), podiatric medicine (DPM), veterinary medicine (DVM), chiropractic (DC or DCM), or law (JD).

Terminal master's degree: a master's degree that is considered the highest degree in a field: example, M. Arch (in architecture) and MFA (master of fine arts in art or theater).

Instructional Faculty Headcount As of November 1, 2016							
	Full-time	Part-time	Total				
a. Total number of instructional faculty	58	23	81				
b. Total number who are members of minority groups	3	5	8				
c. Total number who are women	14	7	21				
d. Total number who are men	44	16	60				
e. Total number who are nonresident aliens (international)	0	0	0				
f. Total number with doctorate, or other terminal degree	53	8	61				
g. Total number whose highest degree is a master's but not a terminal master's	5	15	20				
h. Total number whose highest degree is a bachelor's	0	0	0				
i. Total number whose highest degree is unknown or other (Note: Items f , g , h , and i must sum up to item a .)	0	0	0				
j. Total number in stand-alone graduate/professional programs in which faculty teach virtually only graduate-level students	0	0	0				

I-2. Student to Faculty Ratio

Report the Fall 2016 ratio of full-time equivalent students (full-time plus 1/3 part time) to full-time equivalent instructional faculty (full time plus 1/3 part time). In the ratio calculations, exclude both faculty and students in stand-alone graduate or professional programs such as medicine, law, veterinary, dentistry, social work, business, or public health in which faculty teach virtually only graduate level students. Do not count undergraduate or graduate student teaching assistants as faculty.

Fall 2016 Student to Faculty ratio: **<u>19 to 1</u>**.

I-3. Undergraduate Class Size

In the table below, please use the following definitions to report information about the size of classes and class sections offered in the Fall 2016 term.

Class Sections: A class section is an organized course offered for credit, identified by discipline and number, meeting at a stated time or times in a classroom or similar setting, and not a subsection such as a laboratory or discussion session. Undergraduate class sections are defined as any sections in which at least one degree-seeking undergraduate student is enrolled for credit. Exclude distance learning classes and noncredit classes and individual instruction such as dissertation or thesis research, music instruction, or one-to-one readings. Exclude students in independent study, co-operative programs, internships, foreign language taped tutor sessions, practicums, and all students in one-on-one classes. Each class section should be counted only once and should not be duplicated because of course catalog cross-listings.

Class Subsections: A class subsection includes any subsection of a course, such as laboratory, recitation, and discussion subsections that are supplementary in nature and are scheduled to meet separately from the lecture portion of the course. Undergraduate subsections are defined as any subsections of courses in which degree-seeking undergraduate students enrolled for credit. As above, exclude noncredit classes and individual instruction such as dissertation or thesis research, music instruction, or one-to-one readings. Each class subsection should be counted only once and should not be duplicated because of cross-listings.

Using the above definitions, please report for each of the following class-size intervals the number of *class* sections and *class subsections* offered in Fall 2016. For example, a lecture class with 800 students who met at another time in 40 separate labs with 20 students should be counted once in the "100+" column in the class section column and 40 times under the "20-29" column of the class subsections table.

	2-9	10-19	20-29	30-39	40-49	50-99	100+	Total
CLASS SECTIONS	27	64	77	85	10	0	0	263
	2-9	10-19	20-29	30-39	40-49	50-99	100+	Total
CLASS SUB- SECTIONS	Г	27	7	11	1	0	0	52

Number of Class Sections with Undergraduates Enrolled Undergraduate Class Size (provide numbers)

J. DISCIPLINARY AREAS OF DEGREES CONFERRED

Degrees conferred between July 1, 2015 and June 30, 2016

For each of the following discipline areas, provide the percentage of diplomas/certificates, associate, and bachelor's degrees awarded. To determine the percentage, use majors, not headcount (e.g., students with one degree but a double major will be represented twice). Calculate the percentage from your institution's IPEDS Completions by using the sum of 1st and 2nd majors for each CIP code as the numerator and the sum of the Grand Total by 1st Majors and the Grand Total by 2nd major as the denominator. If you prefer, you can compute the percentages using 1st majors only.

Category	Diploma/ Certificates	Associate	Bachelor's	CIP 2010 Categories to Include
Agriculture				
Natural resources and conservation				
Architecture				
Area, ethnic, and gender studies				
Communication/journalism				
Communication technologies				
Computer and information sciences			0%	11
Personal and culinary services				
Education				
Engineering			0%	14
Engineering technologies				
Foreign languages, literatures, and linguistics				
Family and consumer sciences				
Law/legal studies				
English				
Liberal arts/general studies				
Library science				
Biological/life sciences				
Mathematics and statistics				
Military science and military technologies				
Interdisciplinary studies				
Parks and recreation				
Philosophy and religious studies				
Theology and religious vocations				
Physical sciences				
Science technologies				
Psychology				
Homeland Security, law enforcement, firefighting, and protective services				
Public administration and social services				
Social sciences				
Construction trades				
Mechanic and repair technologies				
Precision production				
Transportation and materials moving				
Visual and performing arts				
Health professions and related programs				
Business/marketing			0%	52
History				
Other				
TOTAL			0%	

COMMON DATA SET DEFINITIONS

- All definitions related to the financial aid section appear at the end of the Definitions document.
- Items preceded by an asterisk (*) represent definitions agreed to among publishers which do not appear on the CDS document but may be present on individual publishers' surveys.

*Academic advisement: Plan under which each student is assigned to a faculty member or a trained adviser, who, through regular meetings, helps the student plan and implement immediate and long-term academic and vocational goals.

Accelerated program: Completion of a college program of study in fewer than the usual number of years, most often by attending summer sessions and carrying extra courses during the regular academic term.

Admitted student: Applicant who is offered admission to a degree-granting program at your institution.

***Adult student services:** Admission assistance, support, orientation, and other services expressly for adults who have started college for the first time, or who are re-entering after a lapse of a few years.

American Indian or Alaska Native: A person having origins in any of the original peoples of North and South America (including Central America) and maintaining tribal affiliation or community attachment.

Applicant (first-time, first year): An individual who has fulfilled the institution's requirements to be considered for admission (including payment or waiving of the application fee, if any) and who has been notified of one of the following actions: admission, nonadmission, placement on waiting list, or application withdrawn (by applicant or institution).

Application fee: That amount of money that an institution charges for processing a student's application for acceptance. This amount is *not* creditable toward tuition and required fees, nor is it refundable if the student is not admitted to the institution.

Asian: A person having origins in any of the original peoples of the Far East, Southeast Asia, or the Indian subcontinent, including, for example, Cambodia, China, India, Japan, Korea, Malaysia, Pakistan, the Philippine Islands, Thailand, and Vietnam.

Associate degree: An award that normally requires at least two but less than four years of full-time equivalent college work.

Bachelor's degree: An award (baccalaureate or equivalent degree, as determined by the Secretary of the U.S. Department of Education) that normally requires at least four years but *not* more than five years of full-time equivalent college-level work. This includes ALL bachelor's degrees conferred in a five-year cooperative (work-study plan) program. (A cooperative plan provides for alternate class attendance and employment in business, industry, or government; thus, it allows students to combine actual work experience with their college studies.) Also, it includes bachelor's degrees in which the normal four years of work are completed in three years.

Black or African American: A person having origins in any of the black racial groups of Africa.

Board (charges): Assume average cost for 19 meals per week or the maximum meal plan.

Books and supplies (costs): Average cost of books and supplies. Do not include unusual costs for special groups of students (e.g., engineering or art majors), unless they constitute the majority of students at your institution.

Calendar system: The method by which an institution structures most of its courses for the academic year.

Campus Ministry: Religious student organizations (denominational or nondenominational) devoted to fostering religious life on college campuses. May also refer to Campus Crusade for Christ, an interdenominational Christian organization.

***Career and placement services:** A range of services, including (often) the following: coordination of visits of employers to campus; aptitude and vocational testing; interest inventories, personal counseling; help in resume writing, interviewing, launching the job search; listings for those students desiring employment and those seeking permanent positions; establishment of a permanent reference folder; career resource materials.

Carnegie units: One year of study or the equivalent in a secondary school subject.

Certificate: See Postsecondary award, certificate, or diploma.

Class rank: The relative numerical position of a student in his or her graduating class, calculated by the high school on the basis of grade-point average, whether weighted or unweighted.

College-preparatory program: Courses in academic subjects (English, history and social studies, foreign languages, mathematics, science, and the arts) that stress preparation for college or university study.

Common Application: The standard application form distributed by the National Association of Secondary School Principals for a large number of private colleges who are members of the Common Application Group.

***Community service program:** Referral center for students wishing to perform volunteer work in the community or participate in volunteer activities coordinated by academic departments.

Commuter: A student who lives off campus in housing that is not owned by, operated by, or affiliated with the college. This category includes students who commute from home and students who have moved to the area to attend college.

Contact hour: A unit of measure that represents an hour of scheduled instruction given to students. Also referred to as clock hour.

Continuous basis (for program enrollment): A calendar system classification that is used by institutions that enroll students at any time during the academic year. For example, a cosmetology school or a word processing school might allow students to enroll and begin studies at various times, with no requirement that classes begin on a certain date.

Cooperative education program: A program that provides for alternate class attendance and employment in business, industry, or government.

Cooperative housing: College-owned, -operated, or -affiliated housing in which students share room and board expenses and participate in household chores to reduce living expenses.

*Counseling service: Activities designed to assist students in making plans and decisions related to their education, career, or personal development.

Credit: Recognition of attendance or performance in an instructional activity (course or program) that can be applied by a recipient toward the requirements for a degree, diploma, certificate, or other formal award.

Credit course: A course that, if successfully completed, can be applied toward the number of courses required for achieving a degree, diploma, certificate, or other formal award.

Credit hour: A unit of measure representing an hour (50 minutes) of instruction over a 15-week period in a semester or trimester system or a 10-week period in a quarter system. It is applied toward the total number of hours needed for completing the requirements of a degree, diploma, certificate, or other formal award.

Cross-registration: A system whereby students enrolled at one institution may take courses at another institution without having to apply to the second institution.

Deferred admission: The practice of permitting admitted students to postpone enrollment, usually for a period of one academic term or one year.

Degree: An award conferred by a college, university, or other postsecondary education institution as official recognition for the successful completion of a program of studies.

Degree-seeking students: Students enrolled in courses for credit who are recognized by the institution as seeking a degree or formal award. At the undergraduate level, this is intended to include students enrolled in vocational or occupational programs.

Differs by program (calendar system): A calendar system classification that is used by institutions that have occupational/vocational programs of varying length. These schools may enroll students at specific times depending on the program desired. For example, a school might offer a two-month program in January, March, May, September, and November; and a three-month program in January, April, and October.

Diploma: See Postsecondary award, certificate, or diploma.

Distance learning: An option for earning course credit at off-campus locations via cable television, internet, satellite classes, videotapes, correspondence courses, or other means.

Doctor's degree-research/scholarship: A Ph.D. or other doctor's degree that requires advanced work beyond the master's level, including the preparation and defense of a dissertation based on original research, or the planning and execution of an original project demonstrating substantial artistic or scholarly achievement. Some examples of this type of degree may include Ed.D., D.M.A., D.B.A., D.Sc., D.A., or D.M, and others, as designated by the awarding institution.

Doctor's degree-professional practice: A doctor's degree that is conferred upon completion of a program providing the knowledge and skills for the recognition, credential, or license required for professional practice. The degree is awarded after a period of study such that the total time to the degree, including both pre-professional and professional preparation, equals at least six full-time equivalent academic years. Some of these degrees were formerly classified as "first-professional" and may include: Chiropractic (D.C. or D.C.M.); Dentistry (D.D.S. or D.M.D.); Law (L.L.B. or J.D.); Medicine (M.D.); Optometry (O.D.); Osteopathic Medicine (D.O); Pharmacy (Pharm.D.); Podiatry (D.P.M., Pod.D., D.P.); or, Veterinary Medicine (D.V.M.), and others, as designated by the awarding institution.

Doctor's degree-other: A doctor's degree that does not meet the definition of a doctor's degree - research/scholarship or a doctor's degree - professional practice.

Double major: Program in which students may complete two undergraduate programs of study simultaneously.

Dual enrollment: A program through which high school students may enroll in college courses while still enrolled in high school. Students are not required to apply for admission to the college in order to participate.

Early action plan: An admission plan that allows students to apply and be notified of an admission decision well in advance of the regular notification dates. If admitted, the candidate is not committed to enroll; the student may reply to the offer under the college's regular reply policy.

Early admission: A policy under which students who have not completed high school are admitted and enroll full time in college, usually after completion of their junior year.

Early decision plan: A plan that permits students to apply and be notified of an admission decision (and financial aid offer if applicable) well in advance of the regular notification date. Applicants agree to accept an offer of admission and, if admitted, to withdraw their applications from other colleges. There are three possible decisions for early decision applicants: admitted, denied, or not admitted but forwarded for consideration with the regular applicant pool, without prejudice.

English as a Second Language (ESL): A course of study designed specifically for students whose native language is not English.

Exchange student program-domestic: Any arrangement between a student and a college that permits study for a semester or more at another college in the United States without extending the amount of time required for a degree. See also Study abroad.

External degree program: A program of study in which students earn credits toward a degree through independent study, college courses, proficiency examinations, and personal experience. External degree programs require minimal or no classroom attendance.

Extracurricular activities (as admission factor): Special consideration in the admissions process given for participation in both school and nonschool-related activities of interest to the college, such as clubs, hobbies, student government, athletics, performing arts, etc.

First-time student: A student attending any institution for the first time at the level enrolled. Includes students enrolled in the fall term who attended a postsecondary institution for the first time at the same level in the prior summer term. Also includes students who entered with advanced standing (college credit earned before graduation from high school).

First-time, first-year (freshman) student: A student attending any institution for the first time at the undergraduate level. Includes students enrolled in the fall term who attended college for the first time in the prior summer term. Also includes students who entered with advanced standing (college credits earned before graduation from high school).

First-year student: A student who has completed less than the equivalent of 1 full year of undergraduate work; that is, less than 30 semester hours (in a 120-hour degree program) or less than 900 contact hours.

Freshman: A first-year undergraduate student.

***Freshman/new student orientation:** Orientation addressing the academic, social, emotional, and intellectual issues involved in beginning college. May be a few hours or a few days in length; at some colleges, there is a fee.

Full-time student (undergraduate): A student enrolled for 12 or more semester credits, 12 or more quarter credits, or 24 or more contact hours a week each term.

Geographical residence (as admission factor): Special consideration in the admission process given to students from a particular region, state, or country of residence.

Grade-point average (academic high school GPA): The sum of grade points a student has earned in secondary school divided by the number of courses taken. The most common system of assigning numbers to grades counts four points for an A, three points for a B, two points for a C, one point for a D, and no points for an E or F. Unweighted GPA's assign the same weight to each course. Weighting gives students additional points for their grades in advanced or honors courses.

Graduate student: A student who holds a bachelor's or equivalent, and is taking courses at the post-baccalaureate level.

***Health services:** Free or low cost on-campus primary and preventive health care available to students.

High school diploma or recognized equivalent: A document certifying the successful completion of a prescribed secondary school program of studies, or the attainment of satisfactory scores on the Tests of General Educational Development (GED), or another state-specified examination.

Hispanic or Latino: A person of Mexican, Puerto Rican, Cuban, South or Central American, or other Spanish culture or origin, regardless of race.

Honors program: Any special program for very able students offering the opportunity for educational enrichment, independent study, acceleration, or some combination of these.

Independent study: Academic work chosen or designed by the student with the approval of the department concerned, under an instructor's supervision, and usually undertaken outside of the regular classroom structure.

In-state tuition: The tuition charged by institutions to those students who meet the state's or institution's residency requirements.

International student: See Nonresident alien.

International student group: Student groups that facilitate cultural dialogue, support a diverse campus, assist international students in acclimation and creating a social network.

Internship: Any short-term, supervised work experience usually related to a student's major field, for which the student earns academic credit. The work can be full- or part-time, on- or off-campus, paid or unpaid.

*Learning center: Center offering assistance through tutors, workshops, computer programs, or audiovisual equipment in reading, writing, math, and skills such as taking notes, managing time, taking tests.

*Legal services: Free or low cost legal advice for a range of issues (personal and other).

Liberal arts/career combination: Program in which a student earns undergraduate degrees in two separate fields, one in a liberal arts major and the other in a professional or specialized major, whether on campus or through cross-registration.

Master's degree: An award that requires the successful completion of a program of study of generally one or two full-time equivalent academic years of work beyond the bachelor's degree. Some of these degrees, such as those in Theology (M.Div., M.H.L./Rav) that were formerly classified as "first-professional", may require more than two full-time equivalent academic years of work.

Minority affiliation (as admission factor): Special consideration in the admission process for members of designated racial/ethnic minority groups.

*Minority student center: Center with programs, activities, and/or services intended to enhance the college experience of students of color.

Model United Nations: A simulation activity focusing on conflict resolution, globalization, and diplomacy. Assuming roles as foreign ambassadors and "delegates," students conduct research, engage in debate, draft resolutions, and may participate in a national Model UN conference.

Native Hawaiian or Other Pacific Islander: A person having origins in any of the original peoples of Hawaii, Guam, Samoa, or other Pacific Islands.

Nonresident alien: A person who is not a citizen or national of the United States and who is in this country on a visa or temporary basis and does not have the right to remain indefinitely.

*On-campus day care: Licensed day care for students' children (usually age 3 and up); usually for a fee.

Open admission: Admission policy under which virtually all secondary school graduates or students with GED equivalency diplomas are admitted without regard to academic record, test scores, or other qualifications.

Other expenses (costs): Include average costs for clothing, laundry, entertainment, medical (if not a required fee), and furnishings.

Out-of-state tuition: The tuition charged by institutions to those students who do not meet the institution's or state's residency requirements.

Part-time student (undergraduate): A student enrolled for fewer than 12 credits per semester or quarter, or fewer than 24 contact hours a week each term.

***Personal counseling**: One-on-one or group counseling with trained professionals for students who want to explore personal, educational, or vocational issues.

Post-baccalaureate certificate: An award that requires completion of an organized program of study requiring 18 credit hours beyond the bachelor's; designed for persons who have completed a baccalaureate degree but do not meet the requirements of academic degrees carrying the title of master.

Post-master's certificate: An award that requires completion of an organized program of study of 24 credit hours beyond the master's degree but does not meet the requirements of academic degrees at the doctoral level.

Postsecondary award, certificate, or diploma: Includes the following three IPEDS definitions for postsecondary awards, certificates, and diplomas of varying durations and credit/contact hour requirements—

Less Than 1 Academic Year: Requires completion of an organized program of study at the postsecondary level (below the baccalaureate degree) in less than 1 academic year (2 semesters or 3 quarters) or in less than 900 contact hours by a student enrolled full-time.

At Least 1 But Less Than 2 Academic Years: Requires completion of an organized program of study at the postsecondary level (below the baccalaureate degree) in at least 1 but less than 2 full-time equivalent academic years, or designed for completion in at least 30 but less than 60 credit hours, or in at least 900 but less than 1,800 contact hours.

At Least 2 But Less Than 4 Academic Years: Requires completion of an organized program of study at the postsecondary level (below the baccalaureate degree) in at least 2 but less than 4 full-time equivalent academic years, or designed for completion in at least 60 but less than 120 credit hours, or in at least 1,800 but less than 3,600 contact hours.

Private institution: An educational institution controlled by a private individual(s) or by a nongovernmental agency, usually supported primarily by other than public funds, and operated by other than publicly elected or appointed officials.

Private for-profit institution: A private institution in which the individual(s) or agency in control receives compensation, other than wages, rent, or other expenses for the assumption of risk.

Private nonprofit institution: A private institution in which the individual(s) or agency in control receives no compensation, other than wages, rent, or other expenses for the assumption of risk. These include both independent nonprofit schools and those affiliated with a religious organization.

Proprietary institution: See Private for-profit institution.

Public institution: An educational institution whose programs and activities are operated by publicly elected or appointed school officials, and which is supported primarily by public funds.

Quarter calendar system: A calendar system in which the academic year consists of three sessions called quarters of about 12 weeks each. The range may be from 10 to 15 weeks. There may be an additional quarter in the summer.

Race/ethnicity: Category used to describe groups to which individuals belong, identify with, or belong in the eyes of the community. The categories do not denote scientific definitions of anthropological origins. A person may be counted in only one group.

Race/ethnicity unknown: Category used to classify students or employees whose race/ethnicity is not known and whom institutions are unable to place in one of the specified racial/ethnic categories.

Religious affiliation/commitment (as admission factor): Special consideration given in the admission process for affiliation with a certain church or faith/religion, commitment to a religious vocation, or observance of certain religious tenets/lifestyle.

***Religious counseling:** One-on-one or group counseling with trained professionals for students who want to explore religious problems or issues.

***Remedial services:** Instructional courses designed for students deficient in the general competencies necessary for a regular postsecondary curriculum and educational setting.

Required fees: Fixed sum charged to students for items not covered by tuition and required of such a large proportion of all students that the student who does NOT pay is the exception. Do not include application fees or optional fees such as lab fees or parking fees.

Resident alien or other eligible non-citizen: A person who is not a citizen or national of the United States and who has been admitted as a legal immigrant for the purpose of obtaining permanent resident alien status (and who holds either an alien registration card [Form I-551 or I-151], a Temporary Resident Card [Form I-688], or an Arrival-Departure Record [Form I-94] with a notation that conveys legal immigrant status, such as Section 207 Refugee, Section 208 Asylee, Conditional Entrant Parolee or Cuban-Haitian).

Room and board (charges)—on campus: Assume double occupancy in institutional housing and 19 meals per week (or maximum meal plan).

Secondary school record (as admission factor): Information maintained by the secondary school that may include such things as the student's high school transcript, class rank, GPA, and teacher and counselor recommendations.

Semester calendar system: A calendar system that consists of two semesters during the academic year with about 16 weeks for each semester of instruction. There may be an additional summer session.

Student-designed major: A program of study based on individual interests, designed with the assistance of an adviser.

Study abroad: Any arrangement by which a student completes part of the college program studying in another country. Can be at a campus abroad or through a cooperative agreement with some other U.S. college or an institution of another country.

***Summer session:** A summer session is shorter than a regular semester and not considered part of the academic year. It is not the third term of an institution operating on a trimester system or the fourth term of an institution operating on a quarter calendar system. The institution may have 2 or more sessions occurring in the summer months. Some schools, such as vocational and beauty schools, have year-round classes with no separate summer session.

Talent/ability (as admission factor): Special consideration given to students with demonstrated talent/abilities in areas of interest to the institution (e.g., sports, the arts, languages, etc.).

Teacher certification program: Program designed to prepare students to meet the requirements for certification as teachers in elementary, middle/junior high, and secondary schools.

Transfer applicant: An individual who has fulfilled the institution's requirements to be considered for admission (including payment or waiving of the application fee, if any) and who has previously attended another college or university and earned college-level credit.

Transfer student: A student entering the institution for the first time but known to have previously attended a postsecondary institution at the same level (e.g., undergraduate). The student may transfer with or without credit.

Transportation (costs): Assume two round trips to student's hometown per year for students in institutional housing or daily travel to and from your institution for commuter students.

Trimester calendar system: An academic year consisting of 3 terms of about 15 weeks each.

Tuition: Amount of money charged to students for instructional services. Tuition may be charged per term, per course, or per credit.

***Tutoring:** May range from one-on-one tutoring in specific subjects to tutoring in an area such as math, reading, or writing. Most tutors are college students; at some colleges, they are specially trained and certified.

Unit: a standard of measurement representing hours of academic instruction (e.g., semester credit, quarter credit, contact hour).

Undergraduate: A student enrolled in a four- or five-year bachelor's degree program, an associate degree program, or a vocational or technical program below the baccalaureate.

***Veteran's counseling:** Helps veterans and their dependents obtain benefits for their selected program and provides certifications to the Veteran's Administration. May also provide personal counseling on the transition from the military to a civilian life.

***Visually impaired:** Any person whose sight loss is not correctable and is sufficiently severe as to adversely affect educational performance.

Volunteer work (as admission factor): Special consideration given to students for activity done on a volunteer basis (e.g., tutoring, hospital care, working with the elderly or disabled) as a service to the community or the public in general.

Wait list: List of students who meet the admission requirements but will only be offered a place in the class if space becomes available.

Weekend college: A program that allows students to take a complete course of study and attend classes only on weekends.

White: A person having origins in any of the original peoples of Europe, the Middle East, or North Africa.

***Women's center:** Center with programs, academic activities, and/or services intended to promote an understanding of the evolving roles of women.

Work experience (as admission factor): Special consideration given to students who have been employed prior to application, whether for relevance to major, demonstration of employment-related skills, or as explanation of student's academic and extracurricular record.

FINANCIAL AID DEFINITIONS

External scholarships and grants: Scholarships and grants received from outside (private) sources that students bring with them (e.g., Kiwanis, National Merit scholarships). The institution may process paperwork to receive the dollars, but it has no role in determining the recipient or the dollar amount awarded.

Financial aid applicant: Any applicant who submits **any one of** the institutionally required financial aid applications/forms, such as the FAFSA.

Indebtedness: Aggregate dollar amount borrowed through any loan program (federal, state, subsidized, unsubsidized, private, etc.; excluding parent loans) while the student was enrolled at an institution. Student loans co-signed by a parent are assumed to be the responsibility of the student and **should** be included.

Institutional scholarships and grants: Endowed scholarships, annual gifts and tuition funded grants for which the institution determines the recipient.

Financial need: As determined by your institution using the federal methodology and/or your institution's own standards.

Need-based aid: College-funded or college-administered award from institutional, state, federal, or other sources for which a student must have financial need to qualify. This includes both institutional and non-institutional student aid (grants, jobs, and loans).

Need-based scholarship or grant aid: Scholarships and grants from institutional, state, federal, or other sources for which a student must have financial need to qualify.

Need-based self-help aid: Loans and jobs from institutional, state, federal, or other sources for which a student must demonstrate financial need to qualify.

Non-need-based scholarship or grant aid: Scholarships and grants, gifts, or merit-based aid from institutional, state, federal, or other sources (including unrestricted funds or gifts and endowment income) awarded solely on the basis of academic achievement, merit, or any other non-need-based reason. When reporting questions H1 and H2, non-need-based aid that is used to meet need should be counted as need-based aid.

Note: Suggested order of precedence for counting non-need money as need-based:

Non-need institutional grants

- Non-need tuition waivers
- Non-need athletic awards
- Non-need federal grants
- Non-need state grants
- Non-need outside grants
- Non-need student loans
- Non-need parent loans
- Non-need work

Non-need-based self-help aid: Loans and jobs from institutional, state, or other sources for which a student need not demonstrate financial need to qualify.

Work study and employment: Federal and state work study aid, and any employment packaged by your institution in financial aid awards.